Touchstone Anti-Benchmark® International Core Equity Fund

Sub-Advised by: TOBAM S.A.S.

International Equity – Large-Cap Core

20/2022

Fund Facts (As of 06/30/22)

			_	Annual Fund Operating Expense Ratio	
Class	Inception Date	Symbol	CUSIP	Total	Net
Y Shares	11/19/18	TYBAX	89155T573	3.40%	0.69%
INST Shares	11/19/18	TIABX	89155T565	0.97%	0.59%
Total Fund Asse	ts \$9.8 Million				

*Expense ratio is annualized. Data as of the current prospectus. Touchstone Advisors has contractually agreed to waive a portion of its fees and/or reimburse certain Fund expenses in order to limit certain annual fund operating expenses (excluding Acquired Fund Fees and Expenses "AFFE," and other expenses, if any) to 0.69% for Class Y Shares and 0.59% for Class INST Shares. These expense limitations will remain in effect until at least 01/29/23.

Share class availability differs by firm.

Annualized Total Returns** (As of 06/30/22)

Class	2Q22	YTD	1 Year	3 Year	Inception
Excluding Max Sales Charge					_
Y Shares	-11.71%	-18.03%	-23.67%	-1.88%	-1.31%
INST Shares	-11.68%	-17.95%	-23.43%	-1.70%	-1.15%
Benchmark [^]	-14.51%	-19.57%	-17.77%	1.07%	3.15%

[^]Benchmark - MSCI EAFE Index¹

Performance data quoted represents past performance, which is no quarantee of future results. The investment return and principal value of an investment in the Fund will fluctuate so that an investor's shares, when redeemed, may be worth more or less than their original cost. Current performance may be higher or lower than performance data given. For performance information current to the most recent month-end, visit TouchstoneInvestments.com/mutual-funds. From time to time, the investment advisor may waive some fees and/or reimburse expenses, which if not waived or reimbursed, will lower performance. Performance by share class will differ due to differences in class expenses. Returns assume reinvestment of all distributions. Returns are not annualized for periods less than one year.

About the Sub-Advisor

The Paris-based firm, founded in 2005, is an asset management company offering innovative investment capabilities designed to increase diversification. Its mission is to provide rational and professional solutions to long-term investors in the context of efficient (i.e. unforecastable) markets.

Philosophy

TOBAM's methodology seeks to enhance the diversification of portfolio holdings to reduce market bias and potentially improve risk-adjusted returns.

TOBAM's process selects individual stocks and their weights in an effort to reduce the correlations between individual holdings. This enables the creation of portfolios that seek to mitigate the inherent concentration risks associated with capitalization-weighted benchmarks. The lower correlations have the potential to provide a differentiated source of value than other methods of diversification.

This quantitative approach creates fully-invested, long-only portfolios that do not use leverage, and are designed to help guard against structural biases

Overview

Touchstone Anti-Benchmark® International Core Equity Fund seeks capital appreciation by primarily investing in non-U.S. equity securities. The Fund pursues its objective by seeking to track the net total return, before fees and expenses, of the TOBAM Anti-Benchmark® International Core Equity Index² (the "Index").


The Index is a proprietary rules-based index created by the Fund's sub-advisor, TOBAM S.A.S. ("TOBAM") which is designed to create a more diversified portfolio of equity securities of non-U.S. issuers relative to traditional market capitalization weighted benchmarks. The Fund intends to fully replicate the Index to achieve its investment objective, meaning the Fund will generally invest in all of the component securities of the Index in the same approximate proportions as the Index.

The equity securities that comprise the Index primarily include common and preferred stock of non-U.S. companies that trade on foreign exchanges. TOBAM may replace the common or preferred stock of a foreign issuer with a depositary receipt when it deems the depositary receipt to be more liquid than the corresponding stock. The Index is comprised of securities of issuers located in developed markets.

TOBAM'S Maximum Diversification® Approach

The Index is based on TOBAM's proprietary quantitative model, which selects and weights securities to maximize diversification. TOBAM quantitatively selects securities, subject to certain constraints, that maximize the portfolio's Diversification Ratio®, a patented, proprietary mathematical metric based on the volatility of the Index constituents and their correlation to the other Index constituents. Constraints include a minimum and maximum weight for any given security. TOBAM's Anti-Benchmark® strategy seeks to avoid the concentration risk that exists in traditional market capitalization-weighted indices through its quantitative approach to diversification.

The Index will typically hold 100 to 150 securities. The Index typically is reconstituted (i.e., Index constituents are added or deleted and weights are reset) monthly. The Fund will be rebalanced following the same schedule as the Index.



Objective

The Fund seeks capital appreciation by primarily investing in non-U.S. equity securities.

Investment Style

- · Seeks to enhance the diversification of portfolio holdings to reduce market bias and potentially improve risk-adjusted returns
- · Selects individual stocks and their weights in an effort to reduce the correlations between individual holdings. This enables the creation of portfolios that seek to mitigate the inherent concentration risks associated with capitalizationweighted benchmarks. The lower correlations have the potential to provide a differentiated source of value than other methods of diversification
- This quantitative approach creates fully-invested, long-only portfolios that do not use leverage, and are designed to help guard against structural inclinations that lead to volatility and other unmanaged risks inequity markets

Sub-Advisor

TOBAM S.A.S.

Managed Fund since 11/2018

Portfolio Managers

Ayaaz Allymun

Investment Experience: Since 2004

Mara Maccagnan

Investment Experience: Since 2011

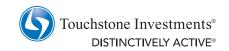
Guillaume Toison

• Investment Experience: Since 2006

Tarik Allouache

• Investment Experience: Since 2016

Not FDIC Insured | No Bank Guarantee | May Lose Value



Fund Characteristics (As of 06/30/22)	Touchstone Anti-Benchmark® International Core Equity Fund	MSCI EAFE Index ¹
Total number of holdings [^]	128	799
Active Share ³	92	N/A
Weighted average market capitalization (\$ billion)	\$15.9	\$73.8
Median market capitalization (\$ billion)	\$8.6	\$11.7
P/E (wtd. harmonic avg.)	16.2x	12.2x
P/B (wtd. harmonic avg.)	1.6x	1.6x
Portfolio turnover rate ⁴	62%	N/A

Source: TOBAM S.A.S.

The Weighted Harmonic Average measures the valuation of the portfolio as a whole. For price/earnings ratio, it is the ratio of the portfolio's total market value in equities to its share of the underlying stocks' earnings. For price/book ratio, it is the ratio of the portfolio's total market value in equities to its share of the underlying book value. This method evaluates the entire portfolio like a single stock and it minimizes the impact of outliers.

Top 10 Equity Holdings of Fund (As of 06/30/22)

		(% of Portfolio)
1	Orion Oyj	1.7
2	Jeronimo Martins SGPS SA	1.7
3	Shimamura Co., Ltd.	1.7
4	Yamazaki Baking Co., Ltd.	1.7
5	Chr. Hansen Holding A/S	1.6
Soi	urce: BNY Mellon Asset Servicing	

 (% of Portfolio)

 6
 Elisa Oyj
 1.6

 7
 Qiagen NV
 1.5

 8
 Swisscom AG
 1.5

 9
 Budweiser Brewing Company APAC Ltd.
 1.5

 10
 Convatec Group Plc
 1.5

Portfolio Composition (As of 06/30/22)

-	(% of Portfolio)
Equities	
U.S.	0.0
Non-U.S. Developed Markets	98.0
Emerging Markets	0.0
Cash Equivalents	2.0

Source: TOBAM S.A.S.

Top Country Allocations (As of 06/30/22)

(% of Portfolio)	Touchstone Anti-Benchmark® International Core Equity Fund	MSCI EAFE Index ¹	(% of Portfolio)	Touchstone Anti-Benchmark® International Core Equity Fund	MSC EAFE Index
1 Japan	30.0	22.2	6 Spain	4.5	2.5
2 Hong Kong	11.4	3.3	7 Germany	4.5	7.8
3 Great Britain	9.6	15.9	8 Switzerland	4.0	10.5
4 Denmark	5.1	2.8	9 Australia	3.8	7.8
5 France	5.0	11.2	10 Finland	3.2	1.0
Source: TOBAM S.A.S.					

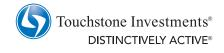
Sector Allocation (As of 06/30/22)

(% of Portfolio)		Touchstone Anti-Benchmark® International Core Equity Fund	MSCI EAFE Index ¹
1	Consumer Staples	23.2	10.9
2	Health Care	15.4	13.9
3	Industrials	10.6	14.9
4	Communication Services	9.7	5.0
5	Financials	7.8	17.7
6	Real Estate	6.9	2.9

(%	s of Portfolio)	Touchstone Anti-Benchmark® International Core Equity Fund	MSCI EAFE Index ¹
7	Consumer Discretionary	6.7	11.3
8	Energy	6.4	4.8
9	Utilities	5.2	3.5
10	Materials	5.2	7.5
11	Information Technology	2.9	7.8

Source: TOBAM S.A.S.

There is no guarantee that the Fund will continue to hold any one particular security or stay invested in any one particular sector. Holdings are subject to change. Data may not total due to rounding.



 $^{{}^{\}smallfrown}$ Total number of holdings includes cash equivalents, but excludes currencies.

³Active Share measures the percentage of the Fund's holdings that differ from those of the benchmark. It is calculated by taking the sum of the absolute difference between all of the holdings and weights in the portfolio and those of the benchmark holdings and weights and dividing the result by two. Source: Morninastar Direct

⁴The portfolio turnover rate is not annualized as of 09/30/21. Subject to change.

Index Descriptions

¹ The MSCI EAFE Index is a free float-adjusted market capitalization index that is designed to measure developed market equity performance excluding the U.S. and Canada.

² TOBAM Anti-Benchmark® International Core Equity Index data copyright ©2018, TOBAM S.A.S. All rights reserved. Anti-Benchmark® is a registered trademark and service mark of TOBAM S.A.S. or its affiliates ("TOBAM") and is used under license for certain purposes by Touchstone Advisors, Inc. Reproduction of the TOBAM data and information in any form is prohibited except with the prior written permission of TOBAM S.A.S. Touchstone Anti-Benchmark® International Core Equity Fund is not sponsored, endorsed, sold or promoted by TOBAM and TOBAM makes no representation regarding the advisability of investing in such fund. TOBAM DOES NOT GUARANTEE THE RESULTS TO BE OBTAINED BY LICENSEE, OWNERS OR PROSPECTIVE OWNERS OF SECURITIES OF THE FUND OR ANY OTHER PERSON OR ENTITY FROM THE USE OF THE TOBAM ANTI-BENCHMARK® INTERNATIONAL CORE EQUITY INDEX OR ANY DATA INCLUDED THEREIN.

Solactive AG is the third-party calculation agent of the TOBAM Anti-Benchmark® International Core Equity Index and received compensation in that capacity. Solactive AG does not sponsor, endorse, sell, or promote any investment vehicle that is offered by any third party that seeks to provide an investment return based on the performance of any index. It is not possible to invest directly in an index.

The financial instrument is not sponsored, promoted, sold or supported in any other manner by Solactive AG nor does Solactive AG offer any express or implicit guarantee or assurance either with regard to the results of using the Index and/or Index trademark or the Index Price at any time or in any other respect. The Index is calculated and published by Solactive AG. Solactive AG uses its best efforts to ensure that the Index is calculated correctly. Irrespective of its obligations towards the Issuer, Solactive AG has no obligation to point out errors in the Index to third parties including but not limited to investors and/or financial intermediaries of the financial instrument. Neither publication of the Index by Solactive AG nor the licensing of the Index or Index trademark for the purpose of use in connection with the financial instrument constitutes a recommendation by Solactive AG to invest capital in said financial instrument nor does it in any way represent an assurance or opinion of Solactive AG with regard to any investment in this financial instrument.

The indexes mentioned are unmanaged statistical composites of stock market or bond market performance. Investing in an index is not possible. Unmanaged index returns do not reflect any fees, expenses or sales charges.

MSCI makes no express or implied warranties or representations and shall have no liability whatsoever with respect to any MSCI data contained herein. The MSCI data may not be further redistributed or used to create indices or financial products.

A Word About Risk

The Fund invests in equities which are subject to market volatility and loss. The Fund invests in preferred stocks which are relegated below bonds for payment should the issuer be liquidated. If interest rates rise, the fixed dividend on preferred stocks may be less attractive, causing their price to decline. The Fund invests in foreign securities which carry the associated risks of economic and political instability, market liquidity, currency volatility and accounting standards that differ from those of U.S. markets and may offer less protection to investors. Foreign receipts, which include American Depositary Receipts, Global Depositary Receipts, and European Depositary Receipts, are securities that evidence ownership interests in a security or a pool of securities issued by a foreign issuer. The risks of depositary receipts include many risks associated with investing directly in foreign securities. The Advisor engages a sub-advisor to make investment decisions for the Fund's portfolio; it may be unable to identify and retain a sub-advisor who achieves superior investment returns relative to other similar sub-advisors. As the Fund is intended to track the Index, portfolio managers do not attempt to take defensive positions under any market conditions, including during declining markets. TOBAM uses proprietary statistical analyses and models to construct the Index, which the Fund seeks to track. A securities portfolio selected using TOBAM's proprietary models can perform differently than the market as a whole as a result of the correlation factors used in the analysis to construct the models, the weight placed on each factor, and changes in the factors' historical trends. As a result, the Fund may be more or less exposed to a risk factor than its individual holdings. Quantitative models are subject to technical issues including programming and data inaccuracies, are based on assumptions, and rely on data that is subject to limitations (e.g., inaccuracies, staleness), any of which could adversely affect their effectiveness or predictive value. The performance of the Fund and its Index may differ from each other for a variety of reasons. The Fund may experience higher portfolio turnover which may lead to increased fund expenses, lower investment returns and higher short-term capital gains taxable to shareholders. Events in the U.S. and global financial markets, including actions taken to stimulate or stabilize economic growth may at times result in unusually high market volatility, which could negatively impact Fund performance and cause it to experience illiquidity, shareholder redemptions, or other potentially adverse effects. Banks and financial services companies could suffer losses if interest rates rise or economic conditions deteriorate. Current and future portfolio holdings are subject to change.

TOBAM's quantitative investment process is supported by extensive proprietary computer code. TOBAM's researchers, software developers, and IT teams follow a structured design, development, testing, change control, and review processes during the development of its systems and the implementation within TOBAM's investment process. However, despite these extensive controls it is possible that errors may occur in coding and within the investment process, as is the case with any complex software or data-driven model, and no guarantee or warranty can be provided that any quantitative investment model is completely free of errors. Any such errors could have a negative impact on investment results.

Please consider the investment objectives, risks, charges and expenses of the fund carefully before investing. The prospectus and the summary prospectus contain this and other information about the Fund. To obtain a prospectus or a summary prospectus, contact your financial professional or download and/or request one at TouchstoneInvestments.com/resources or call Touchstone at 800.638.8194. Please read the prospectus and/or summary prospectus carefully before investing.

Touchstone Anti-Benchmark International Core Equity Fund is distributed by Touchstone Securities, Inc., a registered broker-dealer and member FINRA and SIPC, and advised by Touchstone Advisors, Inc., a registered investment advisor. TOBAM S.A.S. is sub-advisor of the Fund and Solactive AG is a third party calculation agent of the TOBAM Anti-Benchmark International Core Equity Index. Both TOBAM S.A.S. and Solactive AG are independent of Touchstone Securities, Inc. and Touchstone Advisors, Inc.

Touchstone Funds are distributed by Touchstone Securities, Inc.*

*A registered broker-dealer and member FINRA and SIPC A Member of Western & Southern Financial Group

Not FDIC Insured | No Bank Guarantee | May Lose Value

